



MADE

GERMANY



BeanDevice 2.4GHz AN-V

Wireless IIOT Data Acquisition (DAQ) | voltage inputs (±5V or ±10V)















MAIN FEATURES



• Analog inputs ±5V or ±10V (4 channels)



• Embedded data logger up to 1 million data points



• Wireless transmission IEEE 802.15.4 with antenna diversity



Integrated rechargeable Lithium-Ion battery

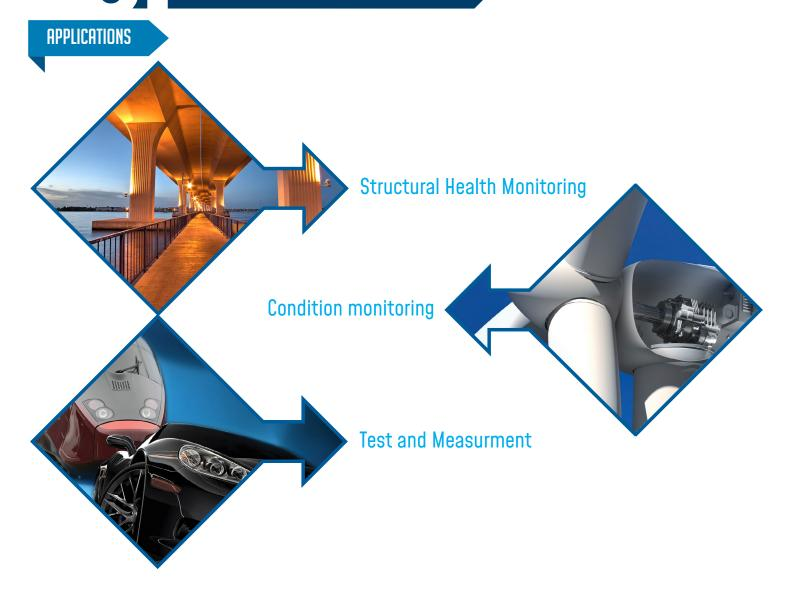


• Integrated sensor power supply, software configurable 4.5V to 20V

WWW.BEANAIR.COM Date: 25.11.2019 Document version: V4.6







EMBEDDED DATA LOGGER UP TO 1 MILLION DATA POINTS

The BeanDevice® 2.4GHz AN-V integrates an embedded data logger, which can be used to log data when a Wireless IIOT Sensors can not be easily deployed on your site. All the data acquisitions are stored on the embedded flash and then transmitted to the BeanGateway® 2.4GHz whenever a Wireless IIOT Sensors is established.

The Datalogger function is compatible with all the data acquisition mode available on your BeanDevice® 2.4GHz AN-V

- LowDutyCycle Data Acquisition
- Survey
- Streaming packet

EXAMPLE: DATA ACQUISITION SYSTEM FOR TECHNICAL BUILDING MANAGEMENT

- The BeanDevice® 2.4GHz ANV is configured with its Datalogger feature. A standalone installation of the BeanDevice® 2.4GHz AN-V_will be done (mounted on the walls), without the necessity for any connection to the BeanGateway® 2.4GHz.
- Once the sensors are connected, each data is recorded on the embedded flash.
- When needed a technician working on the site can send a request for a log transmission. Then the BeanDevice® 2.4GHz AN-V starts sending all its logs. If all the logs are successfully transmitted to the BeanGateway® 2.4GHz, the flash memory is erased and new logs will be recorded.

Document version: V4.6 Date: 25.11.2019 WWW.BEANAIR.COM 2









For further information about data logger, please read the following technical note: TN-RF-007 – "BeanDevice® DataLogger User Guide"

REMOTE CONFIGURATION & MONITORING

BeanScape® 2.4GHz Basic

The BeanScape® 2.4GHz application allows the user to view all the data measurements transmitted by the BeanDevice® 2.4GHz AN-V. With the OTAC (Over-the-Air configuration) feature, the user can remotely configure the BeanDevice® 2.4GHz AN-V.

SEVERAL DATA ACQUISITION MODES ARE AVAILABLE ON THE BEANDEVICE® 2.4GHz AN-V:

- Low Duty Cycle Data Acquisition mode (LDCDA): the data acquisition is immediately transmitted by radio. The transmission frequency can be configured from 1s to 24h.
- Survey Mode: the measured value is transmitted by radio whenever an alarm threshold (fixed by the user) is detected (4 alarms threshold levels High/Low). Meanwhile, the device sends frequently a beacon frame informing its current status.
- Streaming Packet Mode: All measured values are transmitted by packet within a continuous flow at 400 samples per second

BeanScape ® 2.4GHz Premium+ Add-on

The BeanScape® 2.4GHz Premium+ integrates an OPC DA server (Data Access). OPC DA is particularly well suited for real time measurement and data sharing. Each data/measurement can be associated to a tag or its attributes and shared with one or many OPC clients

Document version: V4.6 Date: 25.11.2019









For further information about data logger, please read the following technical note: TN-RF-008-Data-acquisition-modes-available-on-the-BeanDevice

TECHNICAL SPECIFICATIONS

PRODUCT REFERENCE

BND-2.4GHZ-ANV-4CH -MR

MR-Measurement Range

Document version: V4.6

5: ±5V measurement range, 10: ±10V measurement range

Example: BND-2.4GHZ-ANV-4CH-5, BeanDevice® AN-V with four channels, measurement range: ±5V

ANALOG DATA ACQUISITION SPECIFICATIONS

Signal Conditionning	Analog voltage measurement
Number of channels	4 Channels
A/D Converter	16 bits - SAR Architecture (Successive Approximation Register) with temperature compensation
Measurement range (analog polarity is configurable from the BeanScape®) Non-linearity error	BND-2.4GHZ-ANV-4CH -5: ±5V (bipolar) or 0-10 V (unipolar) BND-2.4GHZ-ANV-4CH -10: ±10V (bipolar) or 0-20 V (unipolar) ± 0.5 LSB
Measurement accuracy @25°C	< 0,1% when plugged on external power supply < 0,08% when operating on battery power
Sensor Connector	M12-4Pins coming with an IP rating IP67

SENSOR POWER SUPPLY SPECIFICATIONS

Excitation voltage range	4.5 Volts to 20Volts, configurable from the BeanScape® software
Excitation voltage accuracy on full scale range(@25°C)	±0.1%

Maximum Output Power (@25°C) 1 Watts

WWW.BEANAIR.COM Date: 25.11.2019





TECHNICAL SPECIFICATIONS

OVER-THE-AIR CONFIGURATION (OTAC) PARAMETERS	
Data Acquisition mode	Low Duty Cycle Data Acquisition (LDCDA) Mode: 1s to 24 hour Survey mode: 1s to 24 hour Streaming Mode: 400 SPS maximum
Sampling Rate (SPS = samples per second)	Minimum: 1 SPS Maximum: 400 SPS maximum per channel
Alarm Threshold	2 high levels alarms & 2 low levels alarms
Sensor power supply	4.5 to 20 Volts
Analog Input polarity	Bipolar or Unipolar
Power Mode	Sleep & Active

RF SPECIFICATIONS	
Wireless Protocol Stack	Ultra-Power and license-free 2.4Ghz radio technology (IEEE 802.15.4E)
WSN Topology	Point-to-Point / Star
Data rate	250 Kbits/s
RF Characteristics	ISM 2.4GHz – 16 Channels
TX Power	+18 dBm
Receiver Sensitivity	-104 dBm
Maximum Radio Range	650m (Line of Sight), 30-100m (Non Line of Sight)

TIMESYNC FUNCTION : CLOCK SYNCHRONIZATION OVER THE WIRELESS HOT SENSORS (WSN)	
Clock synchronization accuracy	±2.5 ms (at 25°C)
Crystal specifications	Tolerance ±10ppm, stability ±10ppm

POWER SUPPLY	
Integrated battery charger	Integrated Lithium-ion battery charger with high precision battery monitoring: · Overvoltage Protection, Overcurrent/Short-Circuit Protection, Undervoltage Protection · Battery Temperature monitoring
Current consumption @ 3.3V	 During data acquisition: 70mA to 130 mA (depends on external sensor power supply) During Radio transmission: 70 mA During sleeping: < 35 µA
External power supply	External power supply: +8v to +28v
Rechargeable battery	Lithium-lon high density rechargeable battery capacity of 950 mAh

Document version: V4.6 Date : 25.11.2019





6

BeanDevice 2.4GHz AN-V

TECHNICAL SPECIFICATIONS

EMBEDDED DATA LOGGER

Storage capacity up to 1 million data points

Wireless data downloading 3 minutes to download the full memory (average time)

ENVIRONMENTAL AND MECHANICAL	
Casing	Aluminum, Watertight IP65 – Fire Protection: ULV94/Getex casing dimensions (w/o antenna) L x l x h: 146.05mm x 65.5mm x 33.5mm / Weight: 550g
Shocks resistancet	50g during 50 ms
Operating Temperature	-20 °C to +65 °C during battery discharge 0 to 45°C during battery charge
Norms	 CE Labelling Directive R&TTE (Radio) ETSI EN 300 328 FCC (North America) ROHS - Directive 2002/95/EC

OPTION(S)	
External Power Supply	Wall plug-in, Switchmode power Supply 12V @ 1.5A with sealed M8 Plug (IP67/Nema 6) Ref: M8-PWR-12V
M8 extension cable for external power supply	Molded cable with M8-3pins male plug Material: PVC with shield protection IP Rating: IP67 Nema 6 Cable length: 2 meters, Ref: CBL-M8-2M Cable length: 5 meters, Ref: CBL-M8-5M Cable length: 10 meters, Ref: CBL-M8-10M
M12 Plastic ABS plug for sensors	M12-4 Pins Male plug for sensor interface Coding: A, Locking type: Fix screw, Material: Plastic ABS IP Rating: IP67 in locked condition Ref: M12-PL-SENSOR
M12 Aluminum plug for sensors	M12-4 Pins Male plug for sensor interface Coding: A, Locking type: Fix screw, Material: Aluminum IP Rating: IP67 in locked condition Ref: M12-AL-SENSOR
Antenna cable	N-Type cable (Male/Male), Cable type: RF-5/H155 Cable length: 1 meter, Ref: CBL-ANT-1M Cable length: 2 meters, Ref: CBL-ANT-2M Cable length: 3 meters, Ref: CBL-ANT-3M Cable length: 5 meters, Ref: CBL-ANT-5M Cable length: 10 meters, Ref: CBL-ANT-10M

Document version: V4.6 Date: 25.11.2019





TECHNICAL SPECIFICATIONS

High Gain antenna option

Calibration certificate

High Gain Omnidirectional antenna
Frequency range 2400-2500MHz
VSWR < 1.4, Impedance 50 Ohm, Polarization Vertical
Vertical plane 24°(7dBi Gain version) 16°(7dBi Gain version)
6°(12dBi Gain version), Horizontal plane 360°
Connector N female, Wind load (170km/h) 7.3N
Included: N-Type cable (Male/Male), length: 1 meter
Gain: 7dBi, Dimensions 360mm x 23mm, Weight 0.44 kg

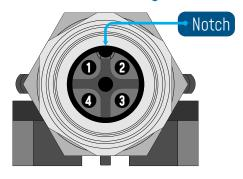
Gain: 7dBi, Dimensions 360mm x 23mm, Weight 0.44 kg Ref: HG-OMNI-OUT-7DBI

Gain: 9dBi, Dimensions 540x23 mm, Weight 0.61 kg Ref: HG-OMNI-OUT-9DBI

Gain: 12dBi , Dimensions: 1125mm x 19 mm, Weight 1.06 kg Ref: HG-OMNI-OUT-12DBI

Calibration certificate linked to German Accreditation Body (DAkkS)

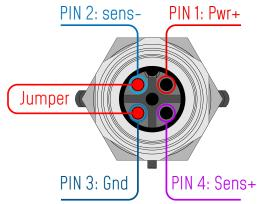
M 12 Socket Pin assignation



M 12 Socket Positioning Notch



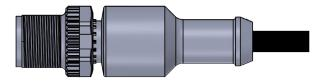
Wiring Code (Sensor Side)-Sensor with Analog Unipolar Output



Sensor Wiring Code

CAPTION

PIN1 (Pwr+) : Sensor power supply PIN 4 (Sens +) : Sensor Signal + input PIN 2 : Connected to Electrical Ground PIN 3 (Gnd) : Electrical Ground



M12-4 Pins Plug





GETTING STARTING WITH A WIRELESS HOT SENSORS

Wiring Code (Sensor Side)-Sensor with Analog Bipolar Output

CAPTION

PIN1 (Pwr+) : Sensor power supply

PIN 4 (Sens +) : Sensor Signal + input

PIN 2 : Sensor signal - input

PIN 3 (Gnd) : Electrical Ground

Sensor Wiring Code



- If you use a unipolar analog sensor, Sens- pin must be connected to the electrical ground

Document version: V4.6 Date : 25.11.2019





CONFIGURABLE SENSOR POWER SUPPLY

The sensor is directly powered by a high accuracy and adjustable DC/DC converter integrated inside the device. The excitation voltage is remotely configurable through the BeanScape® 2.4GHz (4.5 to 20V).



GETTING STARTING WITH A WIRELESS HOT SENSORS

The BeanDevice® 2.4GHz ANV operates only on our Wireless IIOT Sensor, you will need the BeanGateway® 2.4GHz and the BeanScape® 2.4GHz for starting a wireless IIOT sensors



Product specifications are subject to change without notice. Contact Beanair for latest specifications.

Document version: V4.6 Date : 25.11.2019









PRODUCT OVERVIEW

ON/Off push button

Network Reset non-contact push button

M8-3 Contacts Socket for external power supply



Activity/Failure led

Eyelet for wall mounting

M12-4 Pins female socket for sensor interafce



2.4GHz Radio Antenna



ACCESSORIES

AC/DC Power supply with M8 Plug

Ref:M8-PWR-12V

- Wall plug-in power supply, Output: 12VDC, M8-3Pins plug
- AC Power plug: Europe/UK Northamerica /China/Australia

- Waterproof - IP67



N-Type cable (Male/Male)

Ref: CBL_ANT_XXM

. length: 1 meter / 2 meters / 5 meters . Cable type: RF-5/H155



Omnidirectiona antenna 5dBi for outdoor use

Ref: HG OMNI 5 OUT DBI

- Waterproof design
- Outoor use
- Professional N-type design reduces stress
- N-type, Male, Reverse Polarity,
- VSWR < 2.0 / Length=95mm
- Wind survival: up to 180Mph Watertight IP65
- Waterproof IP67

Molded Cable with M8 plug



Ref:CBL-M8-2M

(cable length : 2 meters)

- CBL-M8-5M

(cable length : 5 meters)

CBL-M8-10M

(cable length : 10 meters)



M12-5 Pins plug for sensor interface

M12-5 Pins plug for sensor interface

Ref: M12-PL-SENSOR

watertight IP67 - Material: Plastic ABS M12-5 Pins plug for sensor interface

Ref: M12-AL-SENSOR

watertight IP67 - Material: Aluminum case

WWW.RFANAIR.COM









11

CONTACT US

Headquarter: Email: Phone number:

BeanAir GmbH Wolfener Straße 32 - 34 12681 Berlin info@beanair.com

+49 30 98366680



Document version: V4.6 Date: 25.11.2019