





IOT Gateway 4G Connectivity



STEP FILE

























OVERVIEW AND MAIN FEATURES

IOT Gateway with 4G connectivity compatible with Wilow® IIOT Sensors.

- 4G Connectivity CAT4 up to 150 Mbps
- 4G Antenna (2x2 MIMO)
- WIFI connectivity (IEEE 802.11 b/g/n) 2.4GHz with WDS (Wireless Distribution System) with WIFI AP/ Station / Bridge available
- High Gain and Waterproof omnidirectional antenna 9dBi
- UPS Battery (Lead Acid Battery 12Ah)
- Waterproof (IP66 | Nema 6) steel casing (LxWxh: 65x59x35mm, 9 Kg)
- Operating temperature (-15°C to +50°C)

Date: 25.11.2019





A RUGGEDIZED OUTDOOR IOT GATEWAY FOR YOUR MONITORING SITE

The Wilow® IOT Gateway is a ruggedized outdoor (IP67) IOT gateway designed for Structural Health Monitoring and Land surveying applications.

It integrates both WIFI and 4G wireless protocols, and allows a very easy connection to our Wilow® IIOT sensors. Thanks to WDS (Wireless Distribution System) function, user can quickly setup a wireless bridging with other WIFI Bridges/Repeaters.

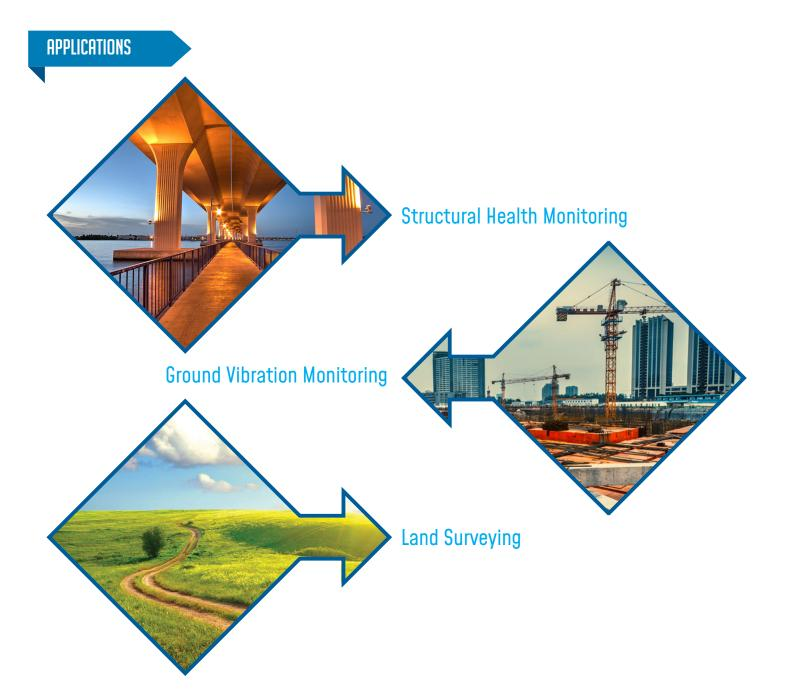
The combination of MQTT protocol and 4G connectivity enable effortless data transmission from the sensor to the cloud. The BeanScape® Wilow®, a supervision software dedicated to IIOT sensors, can display in real-time all the collected data from the monitoring site.

The Wilow® IOT Gateway is power supplied from an external AC Power supply (90 ~ 264VAC) and comes with UPS Battery. The internal Lead-acid battery provides instantaneous protection from external power supply interruptions, the wireless sensors activities are maintained during this time.









REMOTE ACCESS TO YOUR MONITORING SITE

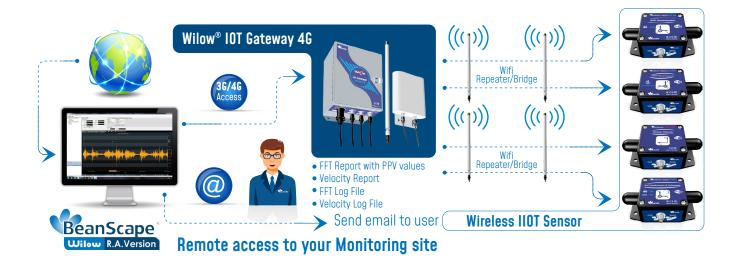
Ready for IOT (Internet of things) applications, WiLow® devices integrates MQTT (Message Queuing Telemetry Transport) data frame, a lightweight and open-source Internet of Things protocol. User can quickly setup an affordable and scalable IOT application.

Our new Wilow® IOT Gateway comes with 4G connectivity and can be remotely connected to our supervision software BeanScape® WiLow®.

Document version: V1.5 Date: 25.11.2019



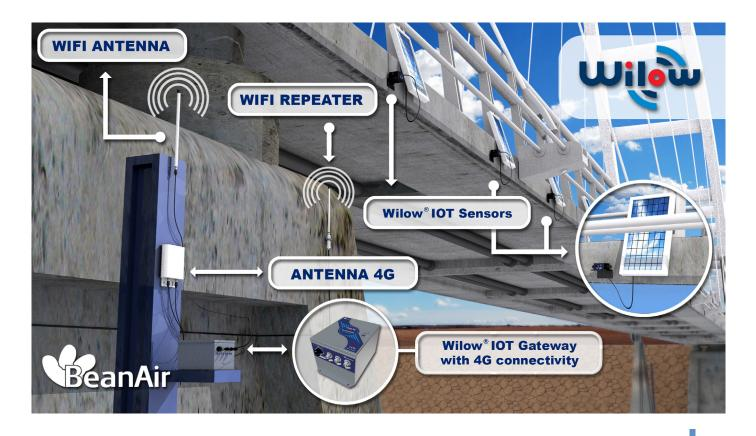




EXTEND YOUR WIRELESS RANGE BY DEPLOYING A MULTI-HOP WIRELESS HOT SENSORS

Need to deploy a wireless sensor network on a 3 or 4 spans bridge? No worry, you can easily extend your wireless range by deploying a multi-hop wireless network.

Our Wilow® product line is compatible with WIFI Bridge/Repeater, user can connect up to 7 WIFI Repeater/Bridge with a wireless range up to 2km between each WIFI Repeater/Bridge.



Document version: V1.5 Date: 25.11.2019





TECHNICAL SPECIFICATIONS

PRODUCT REFERENCE

WILOW-WIFI-IOT-GATEWAY-4G-OPT1-PWR

OPT1: Option for WDS function - wireless distribution system (not available if you choose Solar Power Supply)

PWR - External Power supply

*MPWR: Mains power supply with UPS Battery (Input: 90 to 264VAC)

*SOLAR - Solar Power supply

Example 1: WILOW-IOT-GATEWAY-4G-MPWR, Mains Power supply

Example 2: WILOW-IOT-GATEWAY-4G-WDS-MPWPR, Mains power supply, WDS function

Example 3: WILOW-IOT-GATEWAY-4G-SOLAR, Solar Power Supply

WIFI CONNECTIVITY SPECIFICATIONS	
Wireless Protocol	IEEE 802.11 b/g
WIFI confguration	Wireless AP, Station If WDS Option is present: Bridge with WDS (Wireless Distribution System)
Operating frequency	2412-2462 MHz
Sensitivity	-74dBm to -90 dBm
DataRate	6 to 4 Mbps
Output power	If WDS Option is present: 28 dBm If WDS option not present: 20dBm
High Gain Ominidrectionnal WIFI Antenna	Frequency range 2400-2500MHz Gain: 9dBi, VSWR < 1.2 Impedance 50 Ohm, Polarization Vertical Beamwidth: Vertical plane 15°, Horizontal plane 360° Dimensions: 540x23 mm, Weight: 0.61 kg Connector: N female, Wind load: (170km/h) 11 N

3G/4G CONNECTIVITY SPECIFICATIONS	
LTE	- LTE FDD: B1/B3/B5/B7/B8/B20 - LTE TDD: B38/B40/B41 - LTE CAT4 up to 70 Mbps DL - LTE CAT4 up to 50 Mbps UL - Class 3 (23dBm±2dB) for LTE FDD - Class 3 (23dBm±2dB) for LTE TDD
UMTS/DC-HSPA+	- 850/900/2100 MHz - DC-HSPA+ mode: Max 42Mbps (DL) Max 5.76Mbps (UL) - UMTS mode: 384 kbps DL, 384 kbps UL - TD-SCDMA: Max 4.2Mbps (DL) Max 2.2Mbps (UL) - Power Class 3 (24dBm +1/-3dB) for UMTS bands - Class 3 (24dBm+1/-3dB) for TD-SCDMA
GSM/GPRS/EDGE	- 900/1800 Mhz - GPRS/EDGE Multi-slot Class 12 - Power Class E2 (27dBm ±3dB) for GSM 900 - Power Class E2 (26dBm +3/-4dB) for DCS 1800 - Power Class 4 (33dBm ±2dB) for GSM 900 - Power Class 1 (30dBm ±2dB) for DCS 1800

Document version: V1.5 Date: 25.11.2019





TECHNICAL SPECIFICATIONS

WIFI CONNECTIVITY SPECIFICATIONS	
Wireless Protocol	IEEE 802.11 b/g
WIFI confguration	Wireless AP, Station If WDS Option is present: Bridge with WDS (Wireless Distribution System)
Operating frequency	2412-2462 MHz
Sensitivity	-74dBm to -90 dBm
DataRate	6 to 4 Mbps
Output power	If WDS Option is present: 28 dBm If WDS option not present: 20dBm
High Gain Ominidrectionnal WIFI Antenna	Frequency range 2400-2500MHz Gain: 9dBi, VSWR < 1.2 Impedance 50 Ohm, Polarization Vertical Beamwidth: Vertical plane 15°, Horizontal plane 360° Dimensions: 540x23 mm, Weight: 0.61 kg Connector: N female, Wind load: (170km/h) 11 N

3G/4G CONNECTIVITY SPECIFICATIONS	
LTE	- LTE FDD: B1/B3/B5/B7/B8/B20 - LTE TDD: B38/B40/B41 - LTE CAT4 up to 70 Mbps DL - LTE CAT4 up to 50 Mbps UL - Class 3 (23dBm±2dB) for LTE FDD - Class 3 (23dBm±2dB) for LTE TDD
UMTS/DC-HSPA+	- 850/900/2100 MHz - DC-HSPA+ mode: Max 42Mbps (DL) Max 5.76Mbps (UL) - UMTS mode: 384 kbps DL, 384 kbps UL - TD-SCDMA: Max 4.2Mbps (DL) Max 2.2Mbps (UL) - Power Class 3 (24dBm +1/-3dB) for UMTS bands - Class 3 (24dBm+1/-3dB) for TD-SCDMA
GSM/GPRS/EDGE	- 900/1800 Mhz - GPRS/EDGE Multi-slot Class 12 - Power Class E2 (27dBm ±3dB) for GSM 900 - Power Class E2 (26dBm +3/-4dB) for DCS 1800 - Power Class 4 (33dBm ±2dB) for GSM 900 - Power Class 1 (30dBm ±2dB) for DCS 1800





6

BeanDevice 4G Connectivity

TECHNICAL SPECIFICATIONS

3G/4G CONNECTIVITY SPECIFICATIONS

Omnidirectionnal 4G Antenna Omnidirectional 4G Antenna (2x2 MIMO)

Weather-resistant and UV-resistant plastic / PVC enclosure

VSWR < 1.8

Impendance: 50 Ohm

Beamwidth: 360° Horizontal - 20° Vertical

Gain:

8dBi @ 800 MHz 12dBi @ 1800MHz 12dBi @ 2600MHz

Frequency: 791-862 MHz (2G, 4G) 1700 - 2100 MHz (3G, 4G)

2500 - 2700 (4G) Connectors: 2 x N female

Mounting Kit: U-clamp for 30-50mm diameter handles

AC POWER SUPPLY WITH UPS BATTERY (REF: BGTW-4G-MPWR-OUT ONLY)	
Battery	Valve Regulated Lead-Acid (VRLA) Capacity 12Ah
Battery protection	Overvoltage/Overload/Short circuit/Battery low/Battery reverse polarity
AC Voltage Range (Input)	90 to 264VAC
AC Range (Input)	0.75A/115VAC 0.5A/230VAC
Frequency Range	47 ~ 63Hz
Inrush current	Cold Start 20A/115VAC, 40A/230VAC
Safety and EMC	Safety standards: UL60950-1, TUV EN60950-1 approved Withstand Voltage: I/P-O/P:3KVAC I/P-FG:2KVAC O/P-FG:0.5KVAC Isolation Resistance TANCE: I/P-O/P, I/P-FG, O/P-FG:100M Ohms / 500VDC / 25°C/ 70% RH EMC emission: Compliance to EN55032 (CISPR32) Class B, EN61000-3-2,-3 EMC immunity: Compliance to EN61000-4-2,3,4,5,6,8,11, EN55024, light industry level, criteria A
Socket for AC power supply	Industrial and Waterproof Socket Circular Socket CA 3 GD - Hirschmann Rated Voltage: 400VA Rated Current:16A

WWW.BEANAIR.COM Date: 25.11.2019 Document version: V1.5





TECHNICAL SPECIFICATIONS

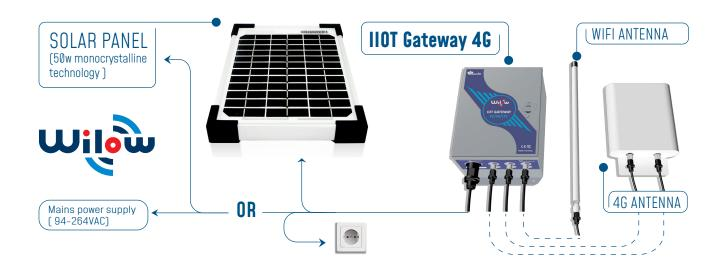
SOLAR PANEL POWER SUPPLY WITH UPS BATTERY (-SOLAR OPTION IS SELECTED)	
Battery	Valve Regulated Lead-Acid (VRLA) Capacity 12Ah
Solar panel technology	Monocristalline 50W, anodized aluminum frame. Surface protection with ESG solarglass. Dimensions (LxWxH): 650mm x 505mm x 35mm
Solar charging controller	Maximum Input current: 10A Power consumption < 2.5mA, Led switch on Nominal voltage: 12VDC Led displays: battery full and charging
Socket for Solar Panel Connection	Industrial and Waterproof Socket Circular Socket CA 3 GD - Hirschmann Rated Voltage: 400VA Rated Current: 16A

INCLUDED ACCESSORIES	
4G Antenna	1 x 4G Antenna 12dBi - with pole mounting Ref: WL-4G-HG-ANT-12DB
WIFI Antenna	1 x High Gain Wifi Antenna 9dBi - with pole mounting kit Ref: HG-OMNI-OUT-7DBI
External cable for WIFI Antenna	1 x N-Type cable, Cable Length: 1 meter Ref: CBL-ANT-1M
External cable for LTE Antenna	2 x N-Type cable, Cable Length: 1 meter Ref: CBL-ANT-1M
Waterproof Plug for AC Power Input (-MPWR option is selected)	1 x Circular Connector Hisrchmann CA 3LS, Waterproof IP67 Ref: WL-CA3LS-PLUG

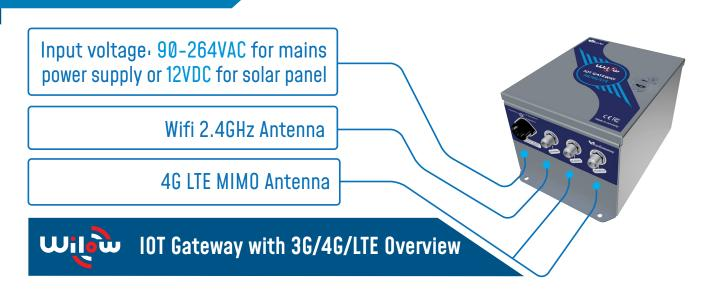
ENVIRONMENTAL AND MECHANICAL	
Casing	Steel enclosure with padlock adapter, Light gray color
Dimensions	25.4 cm x 20.3 cm x 15.24 cm
Weight	9.3 kg
IP NEMA Rating	IP66 Nema 6
Mounting Process	Screw mounting
Operating Temperature	Battery Charging: -15°C to 50°C Battery Discharging: -20°C to 60°C
Norms & Radio Certifications	. CE Labelling Directive R&TTE (Radio) ETSI EN 300 328 (Europe) . FCC Part 15.247 (North America) . IC RS210 . ROHS - Directive 2002/95/EC







WILOW® IOT GATEWAY FRONT VIEW







CONTACT US

Headquarter:

BeanAir GmbH Wolfener Straße 32 - 34 12681 Berlin

Email:

info@beanair.com

Phone number:

+49 30 98366680



www.industrial-wsn.com



www.facebook.com/BeanAir





www.beanair.com







www.youtube.com/user/BeanairSensors



www.twitter.com/beanair





WWW.BEANAIR.COM Date: 25.11.2019 Document version: V1.5