

More Precision

optoNCDT // Laser displacement sensors (triangulation)



18

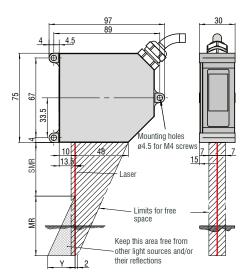


The optoNCDT 2300 is the new, high performance version of Micro-Epsilon laser triangulation sensors and offers an adjustable measuring rate of up to 49.14kHz. The entire electronics is already integrated in a compact sensor housing which is a worldwide unique feature of this sensor class. The new A-RTSC (Advanced Real Time

Surface Compensation) feature is a development of the company's already proven RTSC technology and, with its improved dynamic range, enables a more precise real time surface compensation during the measurement process. The threshold value of the compensation range can be easily configured via the software.

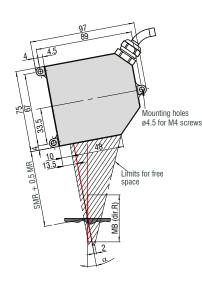
Data output is via Ethernet, RS422 or Ether-CAT. The C-Box enables analog signal output. All sensor configurations are carried out using a user-friendly web interface. The optoNCDT 2300 is particularly used for high speed applications such as the monitoring of vibrations or measurements on challenging surfaces.

optoNCDT 2300-2 ... 2300-100



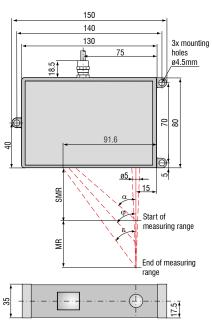
MR	SMR	Υ
2	24	1.5
5	24	3.5
10	30	6.5
20	40	10.0
50	45	23.0
100	70	33.5

optoNCDT 2300-2 ... 2300-20



MR	SMR + 0.5 MR	α
2	25	20.5 °
5	26.5	20 °
10	35	17.5 °
20	50	13.8 °

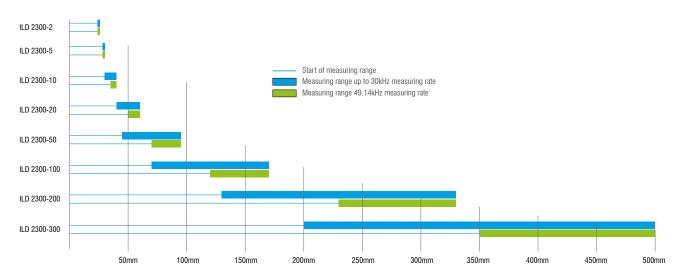
optoNCDT 2300-200 /2300-300



MR	α	φ	3	Α	В
40	22.1 °	21.9°	21.8°	101	86
200	25.1 °	16.7°	13.1 °	91.6	76
300	18.3 °	12.2 °	9.6°	99.4	81

Model		ILD2300-2	ILD2300-5	ILD2300-10	ILD2300-20	ILD2300-50	ILD2300-100	ILD2300-200	ILD2300-300
Measuring range 1)		2 (2)mm	5 (2)mm	10 (5)mm	20 (10)mm	50 (25)mm	100 (50)mm	200 (100)mm	300 (150)mm
Start of measuring range	SMR	24 (24)mm	24 (24)mm	30 (35)mm	40 (50)mm	45 (70)mm	70 (120)mm	130 (230)mm	200 (350)mm
Midrange	MMR	25 (25)mm	26.5 (25)mm	35 (37.5)mm	50 (55)mm	70 (82.5)mm	120 (145)mm	230 (280)mm	350 (425)mm
End of measuring range	EMR	26 (26)mm	29 (26)mm	40 (40)mm	60 (60)mm	95 (95)mm	170 (170)mm	330 (330)mm	500 (500)mm
Linearity		0.6µm	1.5µm	2μm	4µm	10µm	20µm	60μm	90μm
		≤±0.0	$\leq \pm 0.03\%$ FSO $\leq \pm 0.02\%$ FSO $\leq \pm$		≤±0.0	2% FSO ≤±0.03% FSO		3% FSO	
Resolution (with 20kHz)		0.03µm	0.08µm	0.15µm	0.3 <i>µ</i> m	0.8µm	1.5µm	3µm	4.5μm
nesolution (with 20ki iz)		0.0015% FSO							
Measuring rate			switchable (soft	ware) 49.14 / 30	0/20/10/5/2.	5 / 1.5kHz (49.1	4kHz with reduce	d measuring ranç	ge)
Permissible ambient light					10,000	040,000lx			
	SMR	55 x 85μm	70 x 80μm	75 x 85μm	140 x 200μm	255 x 350μm	350µm	1300μm	580 x 860μm
Spot diameter	MMR	23 x 23µm	30 x 30μm	32 x 45μm	46 x 45μm	70 x 70μm	130µm	1300μm	380 x 380μm
	EMR	35 x 85µm	70 x 80μm	110 x 160μm	140 x 200μm	255 x 350μm	350µm	1300µm	470 x 530μm
Light source		laser diode (670nm) class 2							
Protection class						IP65			
Operating temperature		0°C +50°C							
Storage temperature		-20°C +70°C							
Inputs/Outputs		Ethernet / EtherCAT RS422 analog output via CSP2008 / C-Box							
Inputs		Laser on/off Sync/Trigger input							
Power supply		24 VDC (11 30V); PV < 3W							
LED		status / power / Ethernet / EtherCAT							
Stand Sensor cable	andard	0.25 m (with connector)							
	Option	3 / 6 / 9 m with 15-pole sub-D Connector							
Synchronization		possible for simultaneous or alternating measurements							
Electromagnetic compatibility (EMC)		EN 61326-1: 2006-10 DIN EN 55011: 2007-11 (group 1, class B) EN 61 000-6-2: 2006-03							
Vibration		2g / 20 500Hz							
Shock		15g / 6ms / 3 axes							

FSO = Full Scale Output; The specified data apply to a white, diffuse reflecting surface (reference: ceramics) SMR = Start of measuring range; MMR = Midrange; EMR = End of measuring range ¹⁾ Range specifications: value in brackets is valid for a measuring rate of 49.14kHz



Accessories for all optoNCDT Series

Power supply

 PS 2020 (power supply 24 V / 2.5 A, input 100 - 240 VAC, output 24 VDC / 2.5 A, mounting onto symmetrical standard rail 35mm x 7.5mm. DIN 50022)

Controller unit for evaluation and signal conversion

 CSP 2008 (controller for multiple signal processing; analog and digital interfaces)

Controller unit for evaluation and signal conversion

 C-Box/2A (controller for conversion and evaluation of up to two sensor signals)

Interface card

 IF2008 (interface card for multiple signal processing; analog and digital interfaces)

USB converter

 IF2001/USB RS422/USB Converter (converter for digital signals in USB)

USB converter

■ IF2004/USB 4 channels RS422/USB Converter (converter, up to 4 digital signals in USB)

Accessories optoNCDT 1320/1420/1402CL1

Supply and output cable, drag-chain suitable

PCF1420-1/I (1m, output 4...20mA)

- PCF1420-1/I(01) (1m, output 4...20mA)
- PCF1420-3/I (3m, output 4...20mA)
- PCF1420-6/I (6m, output 4...20mA)
- PCF1420-10/I (10m, output 4...20 mA)
- PCF1420-15/I (15m, output 4...20mA)
- PCF1420-3/U (3m, with integrated resistor, output 1...5 VDC)*
- PCF1420-6/U (6m, with integrated resistor, output 1...5 VDC)*
- PCF1420-10/U (10m, with integrated resistor, output 1...5 VDC)*
- PCF1420-15/U (15m, with integrated resistor, output 1...5 VDC)*
 PCF1420-3/IF2008 (3m, interface and supply cable)
- PC1420-6/IF2008 (6m, supply and output cable)
- PCF1420-10/IF2008 (10m, interface and supply cable)
- PC 1402-3/CSP (3m, connection cable for CSP 2008, only for optoNCDT 1420)
- * on request with output 2...10 VDC

Supply and output cable, suitable for use with robots

(available in 90° version)

- PCR 1402-3/I (3m)
- PCR 1402-6/I (6m)
- PCR 1402-8/I (8m)

Accessories optoNCDT 1610/1630

Supply and output cable

- PC 1605-3 (3m)
- PC 1605-6 (6m)
- PC 1607-5/BNC (5m, BNC connector)

Accessories optoNCDT1700/1700LL/1700BL

Supply and output cable (drag-chain suitable)

- PC 1700-3 (3m)
- PC 1700-10 (10m)
- PC 1700-10/IF2008 (10m, for use with interface card IF2008)
- PC 1700-3/T (3m, for use with trigger box)
- PC 1700-10/T (10m, for use with trigger box)
- PC 1700-3/USB (3m, with USB-RS422-converter, power supply 90 ... 230 VAC)

Supply and output cable (suitable for use with robots)

- PCR 1700-5 (5m)
- PCR 1700-10 (10m)

Supply and output cables for temperatures up to 200°C

- PC1700-3/OE/HT (3m)
- PC1700-6/OE/HT (6m)
- PC1700-15/OE/HT (15m)

Protection housing

- SGHF (with air-purge collar), sizes S and M
- SGH (without air-purge collar), sizes S and M
- SGHF-HT (with water cooling)

Accessories optoNCDT 2300/2300LL/2300BL

Supply and output cable

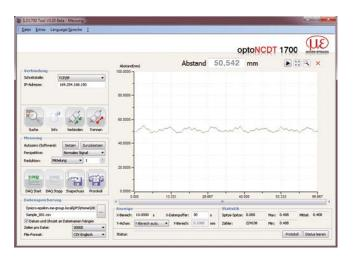
- PC2300-0,5Y (connection cable to PC or SPS; for operation a PC2300-3/SUB-D will be required)
- PC2300-3/SUB-D (3m; for operation a PC2300-0,5Y will be required)
- PC 2300-3/CSP (3m, connection cable ILD2300-UniController)
- PC 2300-3/IF2008 (interface and supply cable)
- PC 2300-3/OE (3m)
- PC 2300-6/OE (6m)
- PC 2300-9/OE (9m)
- PC 2300-3/CSP (3m, connection cable ILD2300-UniController)
- PC 2300-10/CSP (10m, connection cable ILD2300-UniController)
- PC 2300-15/CSP (15m, connection cable ILD2300-UniController)
- PC 2300-15/OE (15m)
- * other cable lengths on request

Protection housing

- SGHF (with air-purge collar), sizes S and M
- SGH (without air-purge collar), sizes S and M
- SGHF-HT (with water cooling)

Supply and output cables for temperatures up to 200°C

- PC2300-3/OE/HT (3m)
- PC2300-6/OE/HT (6m)
- PC2300-9/OE/HT (9m)
- PC2300-15/OE/HT (15m)



Setup and configuration software

The scope of supply includes a software for easy sensor configuration. The settings can be implemented conveniently via a Windows user interface on the PC. The sensor parameters are sent to the sensor via the serial port and can also be saved if required. The software is available as single and multi-channel version. The sensor is connected to the PC via the sensor cable using a USB converter. [for any ILD sensor]

Free download

Download free of charge from www.micro-epsilon.com/download: software, driver and well-documented driver DLL for easy sensor integration in existing or customer software.

Protection housing for harsh environment

To protect the laser sensors in extreme environments, individual protective housings are available for all sensor models. There are three different models:

SGH model:

Completely enclosed housing with an integrated front window, where the sensor measures through the window. The water-resistant housing provides protection against solvents and detergents.

SGHF model:

With window and compressed-air connection ideal for high ambient temperatures. The integrated air cooling of the housing offers optimum protection for the sensor.

SGHF-HT model:

This water-cooled protection housing with window and compressedair connection is designed for measurement tasks in ambient temperatures up to 200°C.

Suitable for all long-range sensors

optoNCDT 1710

optoNCDT 1700-500 and optoNCDT 1700-750

optoNCDT 2310

optoNCDT 2300-200

Maximum ambient temperature 200°C

Maximum cooling water temperature $T(max) = 10^{\circ}C$

Minimum water flow rate Q(min) = 3 liters/min



SGx ILD size S (140x140x71mm) for optoNCDT 1700 / 2300 dimensions 97x75mm

SGx ILD size M (140x180x71mm)

for optoNCDT 1700 / 2300 dimensions 150x80mm



IF2008 - PCI interface card

The IF2008 interface card is designed for installation in PCs and enables the synchronous capture of four digital sensor signals and two encoders. The IF2008E expansion board enables the acquisition of two digital sensor signals, two analog sensor signals and eight I/O signals. The absolutely synchronous data acquisition plays an important role particularly for planarity or thickness measurement tasks. The data are stored in a FIFO memory in order to enable resource-saving processing in the PC in blocks.

Features

- 4x digital signals and 2x encoders with IF2008 basic PCB
- 2x digital signals, 2x analog signals and 8x I/O signals with IF2008E expansion board
- Additional expansion board for a total of 6x digital signals,
 2x encoders, 2x analog signals and 8x I/O signals
- FIFO data memory
- Synchronous data acquisition



The RS422/USB converter transforms digital signals from a laser-optical sensor into a USB data packet. The sensor and the converter are connected via the RS422 interface of the converter. Data output is done via USB interface. The converter loops through further signals and features such as laser on/off, switch signals and function output. The connected sensors and the converter can be programmed through software.

IF2004/USB: 4-channel converter from RS422 to USB

The RS422/USB converter is used for transforming digital signals from up to four optical sensors into USB data signals. The converter has four trigger inputs and a trigger output for connecting additional converters. Data is output via an USB interface. The connected sensors and the converter can be programmed through software.

Features

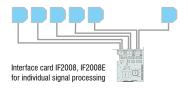
- 4x digital signals via RS422
- 4x trigger inputs, 1x trigger output
- Synchronous data acquisition
- Data output via USB

C-Box controller for conversion and evaluation of up to two sensor signals

C-Box/2A is used for fast D/A conversion of two digital input signals or for evaluating two digital sensor signals. The controller is compatible with the optoNCDT 2300 laser triangulation sensors. Output of the sensor signals is possible via two configurable analog outputs, Ethernet or USB. Handling of the C-Box/2A and of the connected sensors are performed via web interface. Averaging functions, thickness, diameter, step and inclinations can be calculated. The D/A conversion is executed at 16 Bit and max. 70kHz.















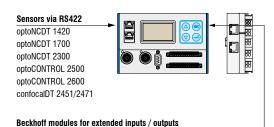
CSP2008 - Universal controller for up to six sensor signals

The controller CSP2008 has been designed to process two to six both optical and other sensors from Micro-Epsilon (6x digital or 4x analog input signals max., 2x internal + 4x external via Beckhoff EtherCAT modules. EtherCAT is intended as external bus for connecting further sensors and I/O modules. The controller is equipped with a display offering multi-color backlighting which changes its color in the case of exceeding the limit value while a signal is displayed.

Features

- Real-time capability up to 100kHz (processing and output of measured values with 100kHz)
- Unique user interface (web browser) for the configuration of the controller via Ethernet on a PC. The user interface does not require any program installation. Display and storage of measured values on the PC via web browser.
- Simple sensor connection with automatic sensor recognition, configuration of the sensor using buttons and display on universal controller or via web browser
- Modular system upgradable with additional I/O modules for customerspecific requirements. Internal communication between I/O components via EtherCAT connection (CSP 2008 acts as master).
- Extremely flexible; function modules are freely combinable
- Simple mounting using mounting rail TS 35

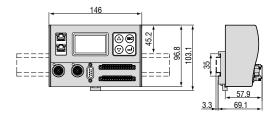
System design



EK1100, EtherCat bus coupler

EL4102, analog output terminal, 0 ... +10V, 2 channels (16bit), EtherCAT EL4132, analog output terminal, -10... +10V, 2 channels (16bit), EtherCAT EL4024, analog output terminal, 4 ... 20mA, 4 channels (12bit), EtherCAT EL2002, digital output terminal, 24 VDC/ 0,5 A, 2 channels, EtherCAT EL2004, digital output terminal, 24 VDC/ 0,5 A, 4 channels, EtherCAT EL3142, analog input terminal, 0 ... 20mA, 2 channels (16bit), EtherCAT EL3162, analog input terminal, 0 ... 10V, 2 channels (16bit), EtherCAT EL1002, digital input terminal, 24 VDC/3 ms, 2 channels, EtherCAT EL1012, digital input terminal, 24 VDC/10 μ s, 2 channels, EtherCAT EL1014, digital input terminal, 24 VDC/10 μ s, 4 channels, EtherCAT EL1104, digital input terminal, 24 VDC/3 ms, 4 channels, EtherCAT EL5101, incremental encoder interface, RS485 differential inputs, EtherCAT EK1122, 2-Port EtherCAT junction

RS422 extension terminal



Universal controller with mounting rail TS 35 (dimensions in mm, not to scale)

High performance sensors made by Micro-Epsilon



Sensors and systems for displacement and position



Sensors and measurement devices for non-contact temperature measurement



2D/3D profile sensors (laser scanner)



Optical micrometers, fiber optic sensors and fiber optics



Color recognition sensors, LED analyzers and color online spectrometer



Measurement and inspection systems